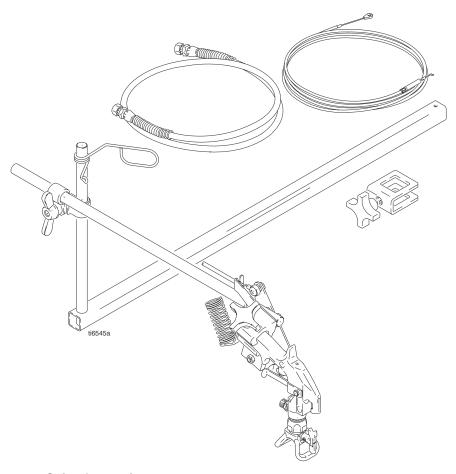
Installation



LineLazer IV Second Gun Kit 287553

311066C

3300 psi (22.8 MPa, 228 bar) Maximum Working Pressure






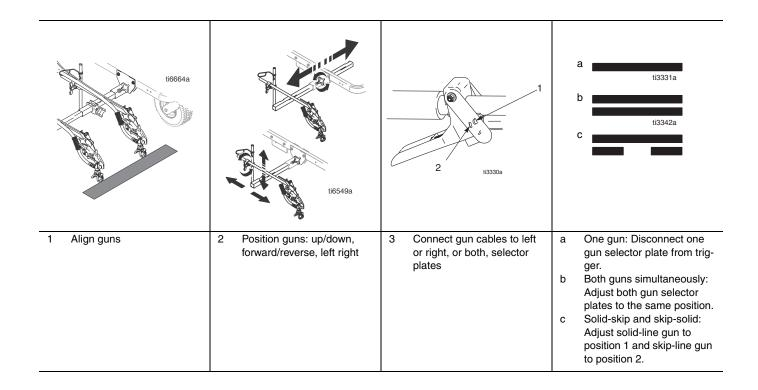
Important Safety InstructionsRead all instructions and warnings in manuals 311020, 311021, or 313775. Save these instructions.

PROVEN QUALITY. LEADING TECHNOLOGY.

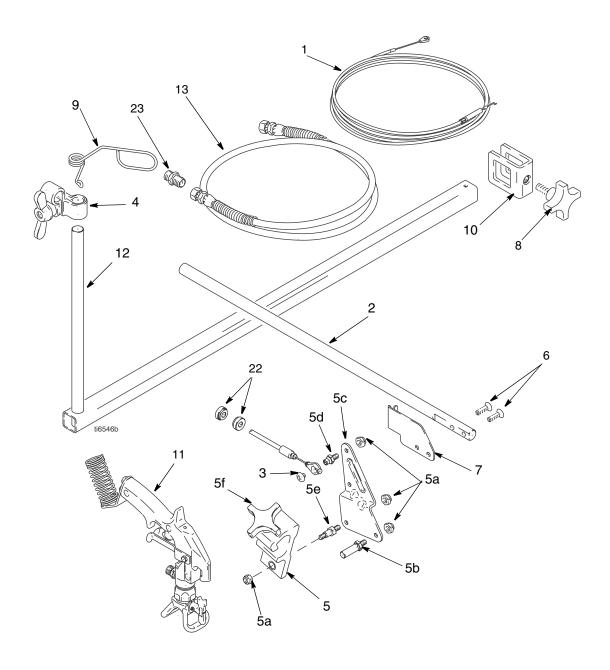




2 311066C



311066C 3



Ref	Part	Description	Qty	Ref	Part	Description	Qty
1		CABLE, gun	1	8 9		KNOB, pronged GUIDE, cable	1 1
2 3 4 5 5a 5b 5c 5d	119648 287566 287570 102040 15F209	ARM, holder, gun SCREW, mch, trsshd, cross recess KIT, clamp HOLDER, gun; includes 5a - 5f NUT, lock STUD, trigger pull LEVER, actuator STUD, cable	1 1 1 4 1 1	10 11 12 13 22 23	224136 248157 224096 245798 15F624	CLAMP, extension	1 1 1 1 2 1
5e 5f 6 7	15F210 287569	STUD, pivot HOLDER, GUN SCREW, cap, socket, flthd BRACKET, cable	1 1 2 1				

4 311066C





For the latest information about Graco products, visit www.graco.com.

TO PLACE AN ORDER, contact Graco® ProStore by RAE Products at 1-877-275-7550 or visit www.RaeProStores.com

For the latest information about Graco products, visit www.graco.com.

All written and visual data contained in this document reflects the latest product information available at the time of publication.

Graco reserves the right to make changes at any time without notice.

Original instructions. This manual contains English. MM 311066

Graco Headquarters: Minneapolis International Offices: Belgium, Korea, China, Japan

GRACO INC. P.O. BOX 1441 MINNEAPOLIS, MN 55440-1441

Copyright 2005, Graco Inc. is registered to ISO 9001 http://www.graco.com